Unlock the Melodies of the Harmonica: A Comprehensive Guide for Beginners

Are you ready to embark on a musical journey that will ignite your soul and captivate your audience? Look no further than the harmonica, a compact and enchanting instrument that holds the power to weave spellbinding melodies.



How To Play Harmonica for Beginners: A Step-By-Step Guide on How to Play Harmonica as A Complete Beginner (Including Sample Songs to Get You Started)

by Claudia Lapping

🚖 🚖 🚖 🚖 4.3 out of 5	
Language	: English
File size	: 4186 KB
Text-to-Speech	: Enabled
Enhanced typesetting	: Enabled
Word Wise	: Enabled
Print length	: 76 pages
Lending	: Enabled
Screen Reader	: Supported



In this comprehensive guide, we will unveil the secrets of playing the harmonica for beginners. Whether you're a complete novice or eager to expand your musical horizons, this guide will provide you with the essential knowledge and techniques you need to master this captivating instrument.

Chapter 1: Getting to Know the Harmonica

Before we dive into the world of musical expression, let's take a closer look at the harmonica itself. This compact instrument consists of several key components:

- Reedplates: The heart of the harmonica, where the sound is produced by vibrating reeds.
- Comb: The body of the harmonica, which holds the reedplates together.
- **Cover Plates:** The top and bottom covers that protect the reeds.
- Mouthpiece: The part of the harmonica that you blow or draw air through.

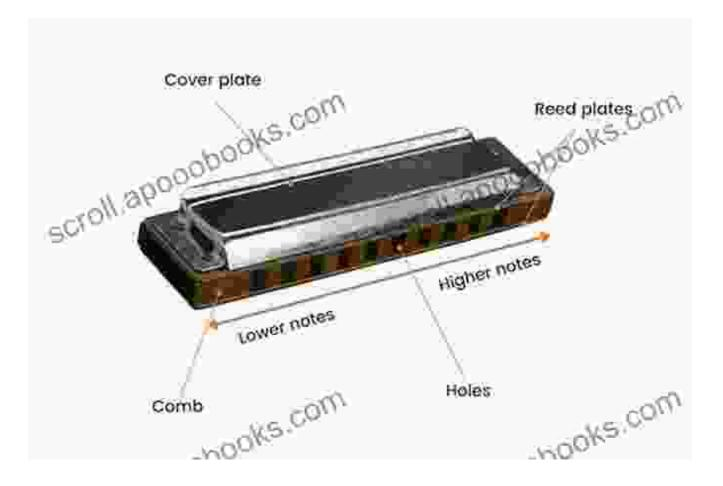


Diagram of the main components of a harmonica

Chapter 2: Embracing the Basics

Now that you're familiar with the harmonica's anatomy, let's start making some music. Here are the fundamental techniques you need to know:

Holding the Harmonica

Hold the harmonica with your left hand, cupping it around the bottom cover. Place your right hand over the mouthpiece, with your thumb resting on the top cover.

Producing Sound

To blow a note, simply blow air through the mouthpiece. To draw a note, draw air in through the mouthpiece.

Single Notes

To play a single note, cover the hole above the note you want to play with your left hand, and blow or draw air through the mouthpiece.

Chapter 3: Exploring Chords and Melodies

Once you've mastered the basics, it's time to expand your repertoire. Here's how to play chords and melodies:

Chords

Chords are combinations of multiple notes played simultaneously. To play a chord on the harmonica, cover the holes corresponding to the notes in the chord and blow or draw air.

Melodies

Melodies are sequences of notes played one after another. To play a melody, simply play the notes in the Free Download they appear.

Chapter 4: Refining Your Skills

As you progress on your harmonica journey, here are some techniques to elevate your playing:

Vibrato

Vibrato is a technique that adds a slight wobble to the sound of a note. To create vibrato, move your diaphragm or tongue slightly while playing.

Bending

Bending is a technique that allows you to alter the pitch of a note by slightly raising or lowering your tongue.

Overblowing and Overdrawing

Overblowing and overdrawing are advanced techniques that allow you to play notes that are not normally available on the harmonica.

Chapter 5: The Joy of Performance

Once you've mastered the techniques, it's time to take your skills to the stage. Here are some tips for performing with the harmonica:

Choosing the Right Harmonica

Different harmonicas are suited to different musical styles. Choose a harmonica that complements the music you want to play.

Stage Presence


Connect with your audience through your stage presence. Move around the stage with confidence and engage with your listeners.

Repertoire

Prepare a set list that includes a variety of songs and styles. Showcase your skills and entertain your audience.

Playing the harmonica is a rewarding and enriching musical experience. With dedication and practice, you can unlock the melodies that lie within this enchanting instrument. Embrace the journey, savor the challenges, and let the harmonica ignite your musical soul.

So, what are you waiting for? Pick up a harmonica today and start your musical adventure!

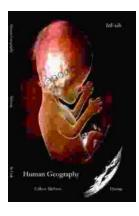


How To Play Harmonica for Beginners: A Step-By-Step Guide on How to Play Harmonica as A Complete Beginner (Including Sample Songs to Get You Started)

by Claudia Lapping


🚖 🚖 🚖 🌟 4.3 out of 5	
Language	: English
File size	: 4186 KB
Text-to-Speech	: Enabled
Enhanced types	etting : Enabled
Word Wise	: Enabled
Print length	: 76 pages
Lending	: Enabled
Screen Reader	: Supported





Human Geography: A Concise Introduction by Gilbert Mcinnis - Unraveling the Human Dimension of Our Planet

A Journey into the Dynamic Realm of Human-Environment Interactions In the intricate tapestry of our planet, human beings stand as integral threads, their actions and...



Train Your Mind to Make Great Art a Habit

Do you dream of becoming a great artist? Do you have a burning desire to create beautiful works of art that will inspire and move others? If so, then...