
Strategies for Teaching the Students Who Challenge Us Most: A Comprehensive Guide

Every educator faces students who present challenges in the classroom. These students may be disruptive, unmotivated, or have learning difficulties that make it difficult for them to succeed. While it can be frustrating to deal with these students, it is important to remember that they are still children who need our support and guidance.



Hanging In: trategies for Teaching the Students Who

Challenge Us Most by Jeffrey Benson

🚖 🚖 🚖 🚖 4.7 out of 5	
Language	: English
File size	: 656 KB
Text-to-Speech	: Enabled
Screen Reader	: Supported
Enhanced typesetting : Enabled	
Word Wise	: Enabled
Print length	: 208 pages



This comprehensive guide provides educators with a wealth of strategies and techniques for effectively teaching students who present challenges in the classroom. These strategies are based on the latest research on effective teaching practices, and they have been proven to help students improve their behavior, engagement, and academic achievement.

Chapter 1: Understanding the Challenges

The first step to effectively teaching students who challenge us is to understand the challenges they face. These challenges can be academic, behavioral, or social.

- Academic challenges may include difficulty with reading, writing, or math. Students with academic challenges may also have difficulty paying attention in class or completing assignments.
- Behavioral challenges may include acting out, being disruptive, or refusing to follow directions. Students with behavioral challenges may also have difficulty getting along with peers or teachers.

li>**Social challenges** may include difficulty making friends, being bullied, or feeling isolated. Students with social challenges may also have difficulty communicating with others or participating in group activities.

It is important to note that many students who challenge us face multiple challenges. For example, a student may have difficulty with reading and also have behavioral problems. When working with these students, it is important to address all of their challenges in Free Download to help them succeed.

Chapter 2: Creating a Positive Learning Environment

One of the most important things educators can do for students who challenge us is to create a positive learning environment. This means creating a classroom where students feel safe, respected, and supported.

Here are some tips for creating a positive learning environment:

- Establish clear rules and expectations. Students need to know what is expected of them in Free Download to behave appropriately. Make sure your rules are clear, concise, and fair.
- Be consistent with your discipline. When students break the rules, it is important to respond consistently. This will help students learn what behaviors are acceptable and unacceptable.
- Provide positive reinforcement. When students behave appropriately, be sure to praise them. This will help them to feel good about themselves and to continue behaving positively.
- Build relationships with students. Get to know your students on a personal level. This will help you to understand their needs and to provide them with support.

Chapter 3: Differentiated Instruction

Differentiated instruction is a teaching approach that tailors instruction to the individual needs of students. This means providing students with different levels of support and challenge based on their abilities and learning styles.

There are many different ways to differentiate instruction. Here are some examples:

 Provide students with different levels of support. Some students may need more help than others to understand a concept. You can provide this support by scaffolding their learning, providing them with extra practice, or working with them one-on-one.

- Provide students with different levels of challenge. Some students may be able to learn more quickly than others. You can provide these students with more challenging material or activities to keep them engaged.
- Provide students with different learning styles. Some students may learn best by listening to a lecture, while others may learn best by reading or ng hands-on activities. You can provide students with different learning experiences to meet their individual needs.

Chapter 4: Behavior Management

Behavior management is an essential part of teaching students who challenge us. These students may need extra support to learn how to behave appropriately in the classroom.

Here are some tips for behavior management:

- Establish clear rules and expectations. Students need to know what is expected of them in Free Download to behave appropriately. Make sure your rules are clear, concise, and fair.
- Be consistent with your discipline. When students break the rules, it is important to respond consistently. This will help students learn what behaviors are acceptable and unacceptable.
- Provide positive reinforcement. When students behave appropriately, be sure to praise them. This will help them to feel good about themselves and to continue behaving positively.
- Use a variety of discipline strategies. There is no one-size-fits-all approach to discipline. Use a variety of strategies to find what works

best for your students.

Chapter 5: Student Engagement

Student engagement is essential for learning. When students are engaged, they are more likely to pay attention, participate in class, and complete assignments. There are many things you can do to increase student engagement.


Here are some tips for student engagement:

- Make your lessons relevant to students' lives. Students are more likely to be engaged when they can see how the material is relevant to their lives.
- Use a variety of teaching methods. Don't just lecture at students.
 Use a variety of teaching methods, such as discussions, group activities, and hands-on activities.
- Provide students with choices. Whenever possible, give students choices in their learning. This will help them to feel more invested in their education.
- Make learning fun. Learning doesn't have to be boring. Find ways to make learning fun and engaging for students.

Teaching students who challenge us can be a difficult task, but it is also a rewarding one. By using the strategies and techniques outlined in this guide, you can help these students to succeed in school and in life.

Remember, these students need our support and guidance more than anyone else. By working together, we can help them reach their full

potential.

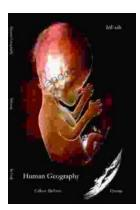


Hanging In: trategies for Teaching the Students Who

Challenge Us Most by Jeffrey Benson


🚖 🚖 🚖 🚖 4.7 out of 5	
Language	: English
File size	: 656 KB
Text-to-Speech	: Enabled
Screen Reader	: Supported
Enhanced typesetting : Enabled	
Word Wise	: Enabled
Print length	: 208 pages





Human Geography: A Concise Introduction by Gilbert Mcinnis - Unraveling the Human Dimension of Our Planet

A Journey into the Dynamic Realm of Human-Environment Interactions In the intricate tapestry of our planet, human beings stand as integral threads, their actions and...



Train Your Mind to Make Great Art a Habit

Do you dream of becoming a great artist? Do you have a burning desire to create beautiful works of art that will inspire and move others? If so, then...